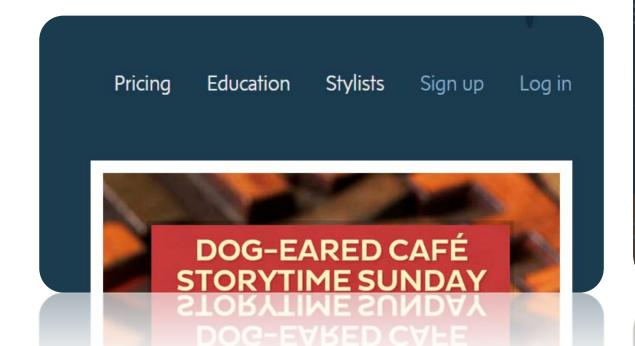
# Share, Present, Teach

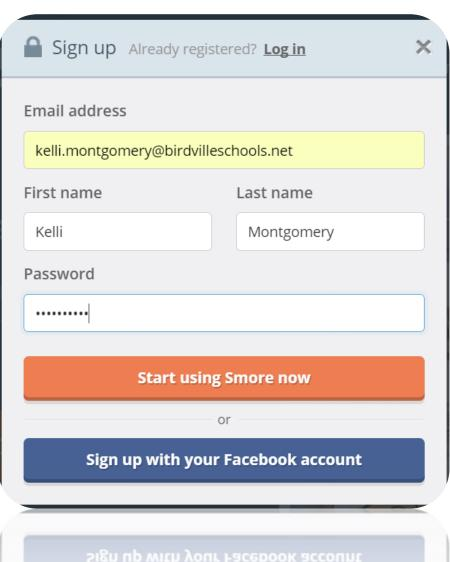
Beautiful Online Flyers with Smore.com



### Create Your Free SMORE Account

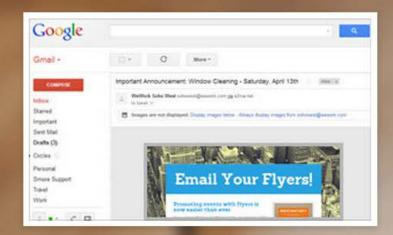
- 1. Go to smore.com
- 2. Click the "Sign Up" Button
- 3. Fill in the form





### Beautiful, fun, and easy to use. For you and for your students.

Over 150,000 educators and students all over the world are using Smore every day.



#### Instant newsletters

Easily send flyers to dozens or hundreds of parents and community members.



#### Incredibly easy

Even first and second grade students find Smore fun and easy to use.



#### Professional look

Smore flyers stand out online and on the bulletin board (yes, they're printable)!

Why It's So Darn Cool

- Insert Text
- Embed Video
- Insert Images
- Insert Links
- It looks great on a Mobile View
- Choose to allow comments on your flyers
- 24/7 Access to Create it's not a file that lives on your school computer
- Share it on Facebook, Twitter, Email, Pinterest with one click
- Use a Shared Account with your teacher/department team or with your students



### Teachers Use Smore For:

- Parent Communication/Newsletters
- Student Project Resource Site
  - For a project or assignment: just add all of the weblinks, videos, files, rubrics, final project examples, etc. onto a Smore as a one-stop resource for students as they work on a project
- Sharing Student Exemplary Work
- Advertising Class Event
- Class Memories
  - Create a Smore with photos and videos to share memories for a six weeks or year



### Students Use Smore...

- Show What I Know
  - Create Reports that include video, text, images, and more
  - Showcase Videos they have created
  - Create a product that shows Evidence of Mastery
  - Gather best work/Portfolios of Work



## Let's Create! A How-To

